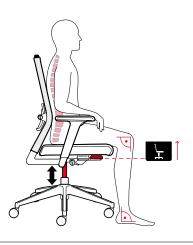
HAWORTH®

Dynaflex Seating







2. Tension control



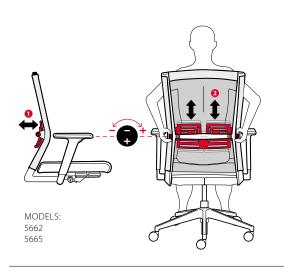
3. Back stop



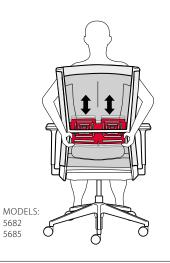
4. Adjustment of armrests



5. Lumbar adjustment – FLEX BACK



Lumbar adjustment – **FIX** BACK



6. Seat depth adjustment

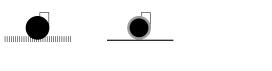


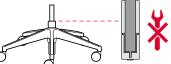
7. Forward tilt



8. Headrest-Adjustment









Quality furniture can only look and feel good inthe long run if it is properly cleaned and cared for. Regular care and proper cleaning will extend the life of your Haworth furniture and enhance its visual and haptic appeal. Detailed instructions on how to care for different materials are to be found on the Haworth website and below.





or vacuum occasionally. To remove stains or to

Brush off dried foam residue thoroughly.

brighten up the colours, use an appropriate spray

cleaner, following the manufacturer's instructions.







Leather care: Care is hardly necessary - a natural patina is desirable. Dust leather furnishings To maintain the appearance of the upholstery, brush regularly with a soft cloth. In case of heavy soiling, use a damp, not wet, chamois leather or cloth dipped in a lukewarm mild soap solution.







